#### HOLDING & TRANSPORT



## VHFA18 18 PAN NON-INSULATED CABINET

Item # \_



**Model VHFA18** 







LISTED

### SPECIFICATIONS

Eighteen level holding and transport cabinet, Vulcan Hart Model No. VHFA18. Heavy duty 20 gauge polished stainless steel cabinet. Four 5" casters, 2 swivel with brakes, 2 rigid. Glass door with heavy duty hinges, door latch mechanism, and gaskets. Interior pan supports are designed to accommodate pan covers for transporting, and are removable for easy cleaning. Accepts eighteen 18" x 26" pans or thirty-six 12" x 20" x 2³/₄" pans. Top mounted, recessed control panel includes power "on" and heater "on" indicator lights, dial thermostat adjusts from ambient to 190°F, and temperature read-out dial. Two 1,000 watt metal sheathed heating elements, 16.7 amps total draw. Lifetime warranty on the heating elements. Requires 120 volt, single phase power supply. Furnished with 6 feet power cord and NEMA 5-20 plug.

#### **Exterior Dimensions:**

25<sup>1</sup>/<sub>4</sub>"w x 30<sup>3</sup>/<sub>4</sub>"d x 71"h

UL listed. UL listed to Canadian safety standards, Classified by UL to NSF Std. #4.

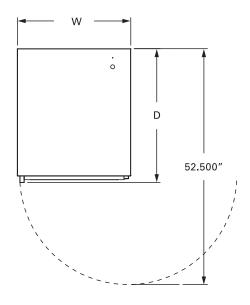
#### **STANDARD FEATURES**

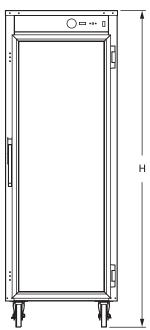
- Eighteen level holding and transport cabinet accepts eighteen 18" x 26" pans or thirty-six 12" x 20" pans, pans may be up to 2<sup>3</sup>/<sub>4</sub>" tall
- Heavy duty 20 gauge polished stainless steel cabinet
- Set of 5" casters, two swivel with brakes and two rigid
- Full size glass door with field reversible heavy duty hinges, door latch mechanism, and gaskets
- Fixed interior pan supports are designed to accommodate pan covers for transporting, and are removable for easy cleaning
- Top mounted, recessed control panel includes power "on" and heater "on" indicator lights, dial thermostat adjustable from ambient to 190°F, and temperature read-out dial
- Top mounted control panel is easy to use and out of the way of brooms, mops, and feet when transporting.


  Control panel on top eliminates removing control panel for cleaning.
- Fan and air tunnel provide even heat distribution
- Two 1,000 watt metal sheathed heating elements, 16.7 amps total draw
- Requires 120 volt, single phase power supply
- Furnished with 6 feet power cord and NEMA 5-20 plug
- Lifetime warranty on the heating elements
- One year limited parts and labor warranty



# VHFA18 18 PAN NON-INSULATED CABINET







Model Number	Pan Ca	Pan Capacity		Exterior Dimensions			Electrical Specifications		
	18" x 26"	12" x 20"	Width	Depth	Height	Volts	Watts	Amps	- Weight Ibs / kg
VHFA18	18	36	251/4"	303/4"	71"	120	2,000	16.7	220 / 100



a division of ITW Food Equipment Group LLC

P.O. Box 696 Louisville, KY 40201 Toll-free: 1-800-814-2028 Local: 502-778-2791 Quote & Order Fax: 1-800-444-0602